FUJIFILM

$\times 100 \vee 1$

Limited Edition

For the X100VI Limited Edition, the list of supplied accessories in the Basic Manual (I viii) is as follows:

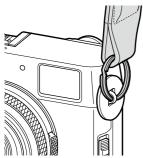
- NP-W126S rechargeable battery
- USB cable (approx. 0.6 m/2 ft.)
- Lens cap (comes attached to camera)
- Protective covers (× 2)
- Shoulder strap
- Hot shoe cover
- Soft release shutter button

Attaching the Strap

1 Attach the protective cover to the camera.



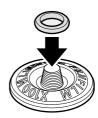
2 Attach the strap clip to the strap eyelet.



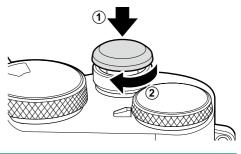
Repeat the above steps for the second eyelet.

Attaching the Soft Release Shutter Button

- 1 Fix the bundled rubber ring into the concave part around the screw of the soft release shutter button.
 - Nhe rubber ring may have been installed.



2 Attach the screw of the soft release shutter button to the shutter button screw hole (①), and turn it clockwise while pressing lightly to secure it (②).



WARNING

Choking Hazard—Children may swallow small parts like the soft release shutter button. Keep them out of reach of children.

FUJ¦FILM

FUJIFILM Corporation

7-3, AKASAKA 9-CHOME, MINATO-KU, TOKYO 107-0052, JAPAN https://fujifilm-x.com